


## **Boost Your Marketing Efforts with Direct** Booking & QR Code

Your way of making your services reach your customer's hands



This webinar is recorded.

#### HUDREIGHT Marketing Webinar



**PRESENTED BY :** 

Hydreight's Marketing Team [Westa]



# Agenda





Recap

- What is a QR Code ?
- How does it help you?
- How it works?
- Use Case
- Website Booking Widget
- Booking Page Setup

How it actually works

- QR code
- Booking Link (Website Booking Widget)

Advantages

Your Business Goals

Exploring different channels

- Offline
- Online

Rules to follow

Q&A

## Recap

## 01

#### WHAT IS A QR CODE?

QR [Quick Response] codes are a useful technology that simplify your customer journey.

The link or QR code launches your business booking page in a new browser.

## 02

#### HOW DOES IT HELP YOU?

#### **BUSINESS ADMINS**

- Businesses can have their own booking link and QR Code which can be shared with clients
- Clients can book a service with ALL your service providers

#### SERVICE PROVIDER

- Have their own booking link and QR Code
- Clients can book directly with them

## 03

#### HOW TO ACCESS YOUR QR CODE / BOOKING URL?

#### **BUSINESS ADMIN**

 Download, copy or share it from the Admin account in the app or the Backoffice Manager

#### SERVICE PROVIDER

• Download, copy or share it from the SP account

## Recap

## $\mathbf{0}\mathbf{4}$

#### **USE CASE**

Download the QR Code

- use in outside the app on your print media
- sends you over to the direct booking page and NOT to download the app

Share link

- Access via the web
- Share with Contacts

## 05

#### WEBISTE BOOKING WIDGET

#### **BUSINESS ADMINS**

- To add a "Book Now" button on your website
- When Visitors click, your Booking Page opens instantly
- Choose between static or dynamic position FIND IT HERE:
  - APP > Integrations > Webiste **Booking Widge**

#### HYDREIGHT

#### SERVICE PROVIDER OR CODE

Below is your own personal booking link and QR code which you can share with clients to allow them book directly with you.



#### HYDREIGHT

#### ook Now

#### WEBSITE BOOKING WIDGET

Add a 'Book Now' button to your website in just a few steps. When visitors click, your Booking Page opens instantly. You can choose between a static button that displays in one part of your page (e.g. below your bio or in the header) and a wrapper button that remains visible while people scroll.

0

#### WHERE WILL YOUR BOOK NOW BUTTON DISPLAY?

In a specific part of my website

Floating on the side of my website

#### POREIGHT

#### WEBSITE BOOKING WIDGET CODE

link rel='stylesheet' href='https:/ hydreight-api-test.azurewebsites.net/ Widget/css/bootstrap.min.css'><link rel='stylesheet' href='https:/ hydreight-api-test.azurewebsites.net/ Widget/css/widget.css?v=3416'><div id="widget-div"></div><script type="text/javascript" src="https:/ hydreight-api-test.azurewebsites.net/ Widget/js/partSpecificTabWidget.js? v=1483&appld=5831422b-7f39-400e-a35a-4ac110298dab"></ script>



R code and display it on your and merch. With one quick ione camera, your customers o your Booking Page.

load your code

'age

e.hydreight.com/widget

# Recap

## 06

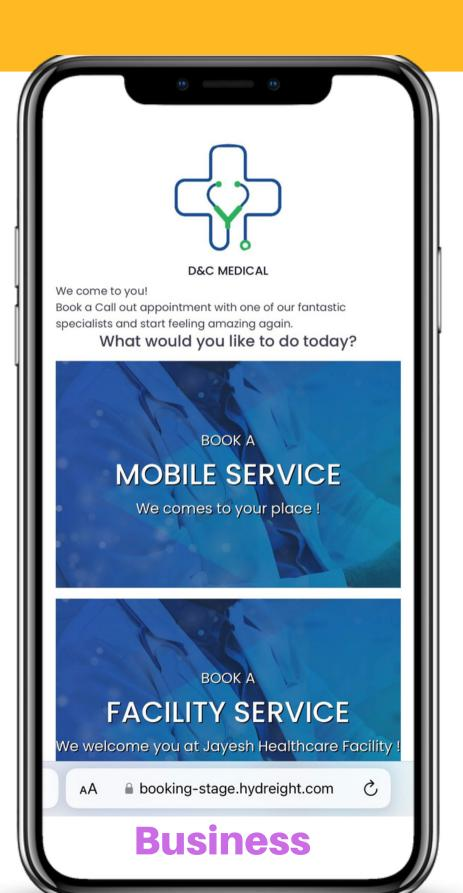
#### YOUR BOOKING PAGE SETUP

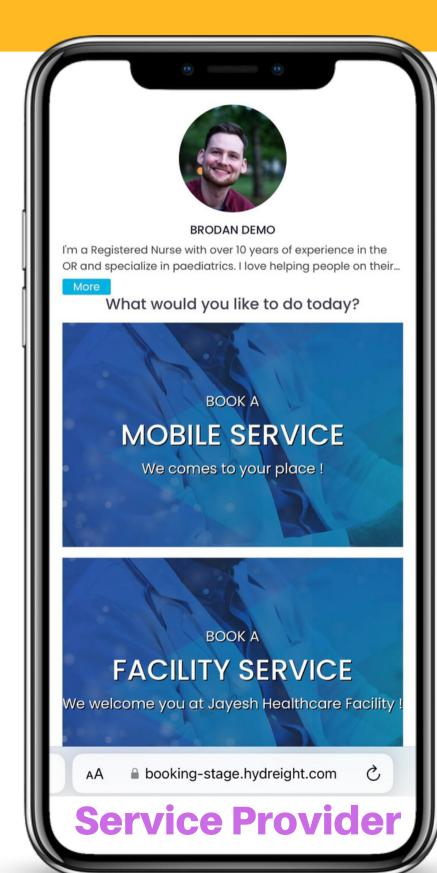
#### **Business Account**

- Profile Picture > Logo or personal
- Tagline
- Description

#### Service Provider

- Image > Personal
- Biography





# How it actually works - QR Code

### STEP 1

#### SCAN THE QR CODE

### STEP 2

#### **OPEN PAGE IN BROWSER**

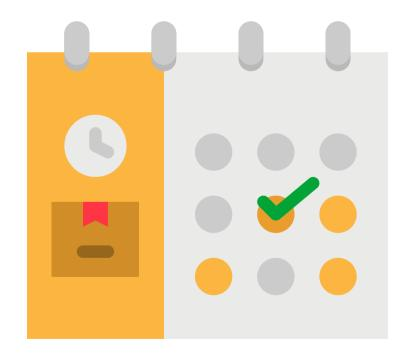






#### **STEP 3**

#### **BOOK THE APPOINTMENT**



# How it actually works - Booking Page Link

## **STEP 1**

#### CLICK THE BUTTON

### **STEP 2**

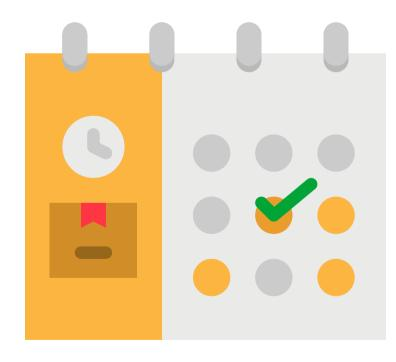
#### **OPEN IN BROWSER**





### **STEP 3**

#### BOOK THE APPOINTMENT





#### **DIRECT BOOKING**

Clients can now book directly with your business or service provider & don't need to download the app



#### **ENVIRONMENTALLY** -FRIENDLY

**QR** Codes can make more efficient use of printed materials and reduce waste



QR codes can be integrated with a wide range of marketing materials [print, outdoor display, direct mail]

DEVICE

QR codes and links can be viewed on all popular smartphones & do not require any special platform



#### **COST-EFFECTIVE**

QR Codes are for free, their use is only limited by your marketing strategy

# INDEPENDENT

# Your Business Goals

Your unique way to bridge offline and online media

>>> Bring the customer exactly to where you want them to be

- QR code as paper-based hyperlink that connects the physical world with the online world
- QR Codes allow advertisements, brochures, busness cards and posters
  - even clothing to direct users to your booking page

#### Your Goals:



Increase brand awareness.





Customer acquisition.



Increase revenue.





# Exploring different channels



You have the freedom to choose your platform **OFFLINE & ONLINE** 

# Online

# Offline



Any print media that you wantto integrate in your marketing effort

- Business Card
- Flyers
- Brochures

#### ONLINE MARKETING

- Website
- Email Marketing
- Social Media


- Custom Signs
- Flyer Stands
- Banners

- Digital Business Card
- Blogs
- Affiliate Marketing



#### **BUSINESS CARD**

#### **FLYERS & BROSHURES**



#### **SIGNS & BANNERS**





#### STICKERS





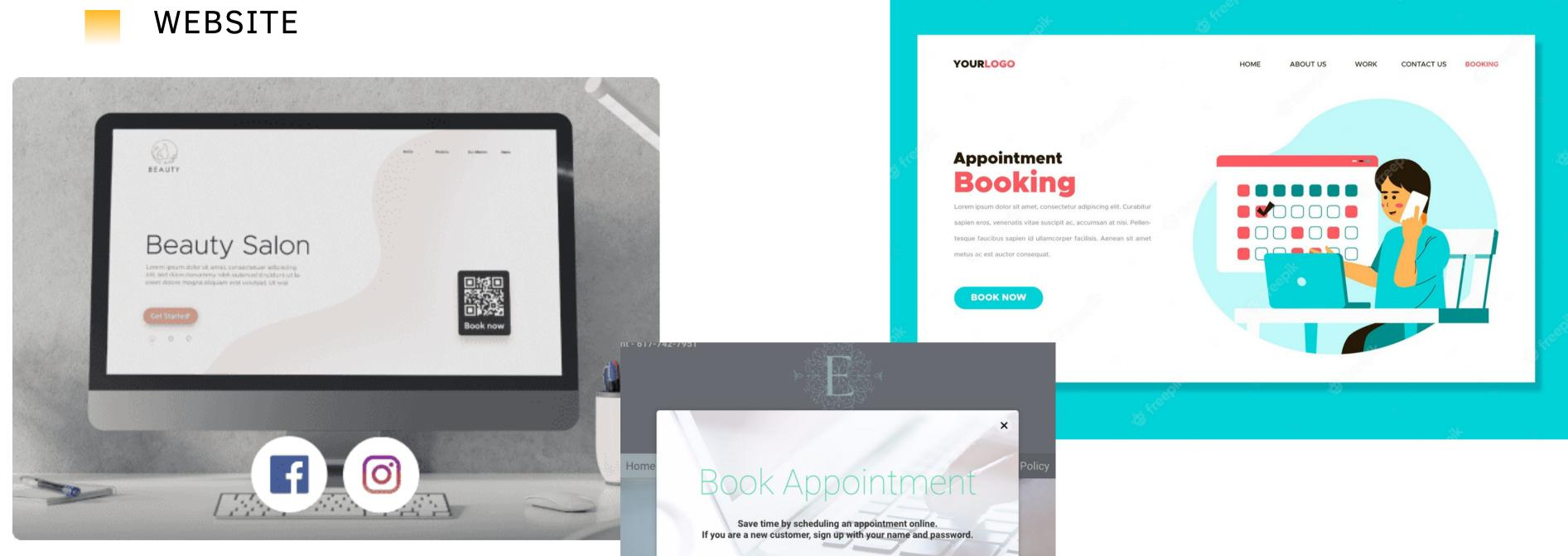


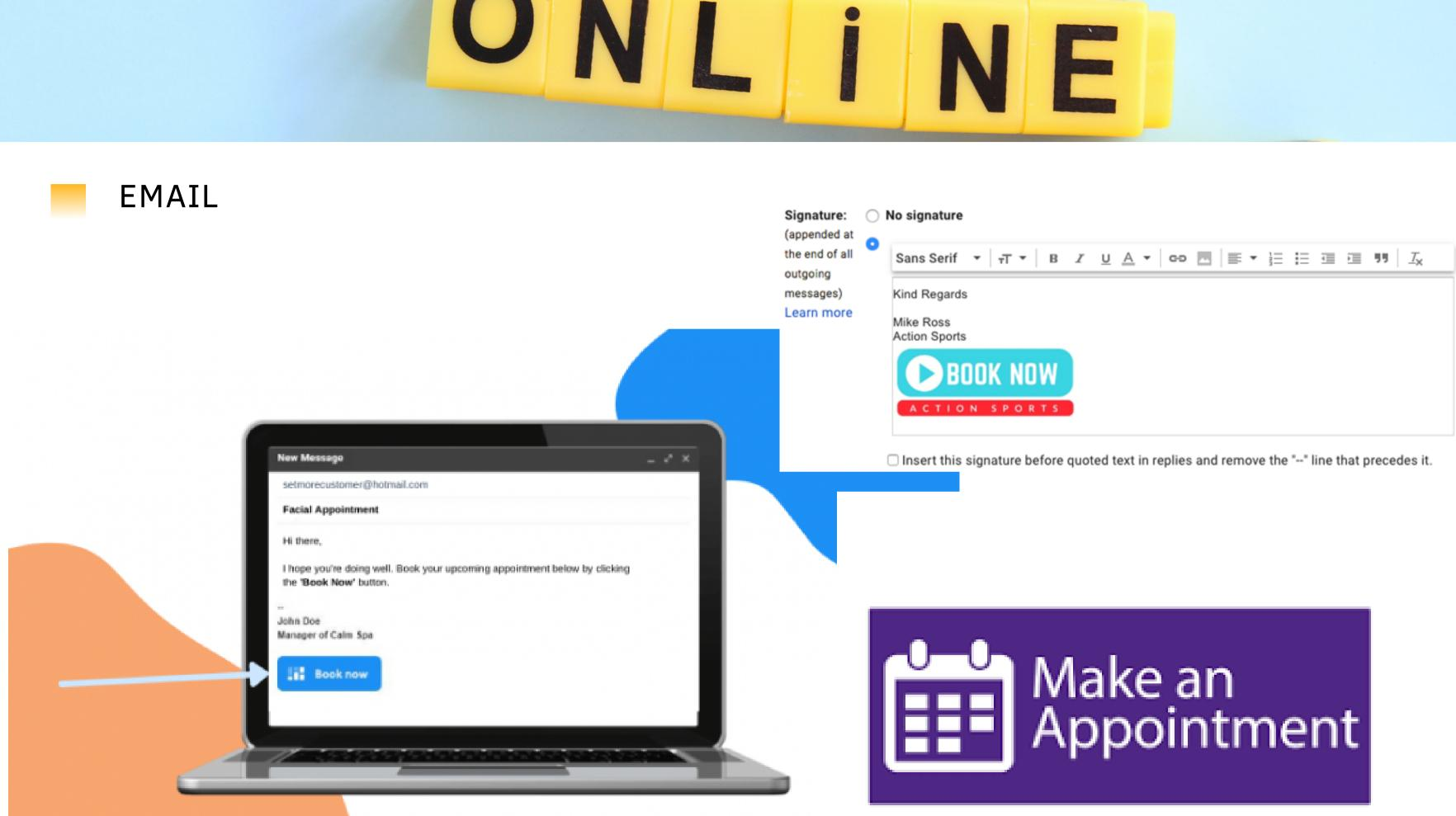
#### OTHERS





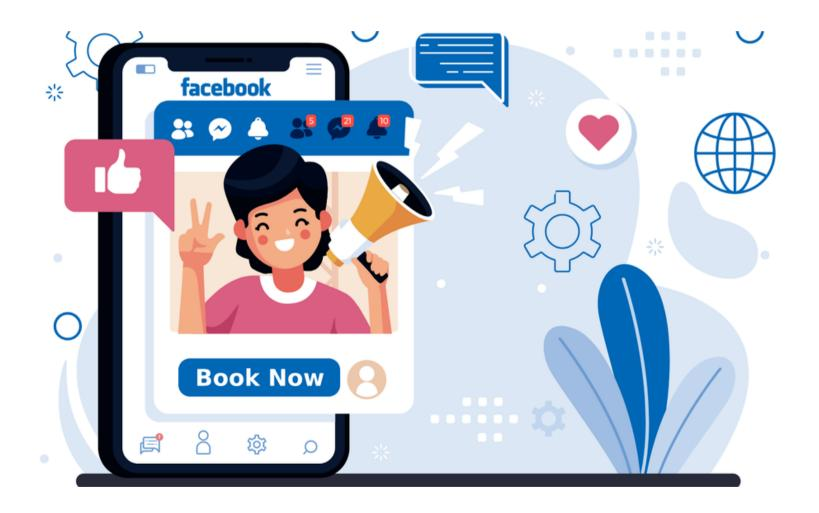


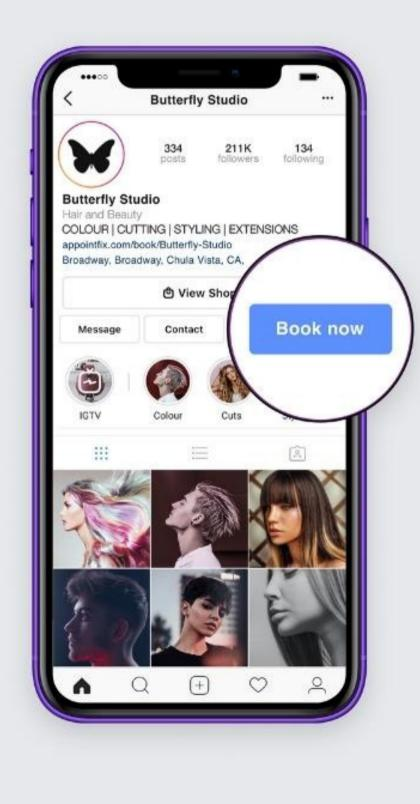






#### SOCIAL MEDIA





#### Our Staff Lisa Richardson Hair stylist 15 Amanda May Hair stylist Jane Amber Nail artist Michael Stanley Barber +01 2904 940 032 Contact@butterflystudio.com butterfly-studio.com Butterfly Studio @butterfly.studio Powered by Appointfix: Appointment Scheduling Software Book an appointment

# Rules to follow

## RULE 1

#### EXPLANATION OF VALUE

### RULE 2

#### FREE SPACE

## **Book Appointment**

Save time by scheduling an appointment online. If you are a new customer, sign up with your name and password.

Book Appointment



## RULE 3 CALL TO ACTION





# Rules to follow

## **RULE 4**

VISABILITY

#### RULE 5

SIZE MATTERS







IDEAL 2cm x 2cm

Rule of thumb for printed QR code

#### Size of the QR Code = Distance between the QR Code and the scanner/10

Always test and scan the QR Code before sending out the final print media campaign.



When smaller, make sure the scanner is no more than 2' away



### **Direct Booking** Feature & **Promotions**


Simply promote your QR Code or your Direct Booking Link with a code they can use for their booking













## Q&A

#### Thank you for your attention! Let's get started!

The recording of this webinar will be shared on the partner portal.

## HUDREIGHT Marketing Webinar



**PRESENTED BY :** 

Hydreight's Marketing Team [Westa]